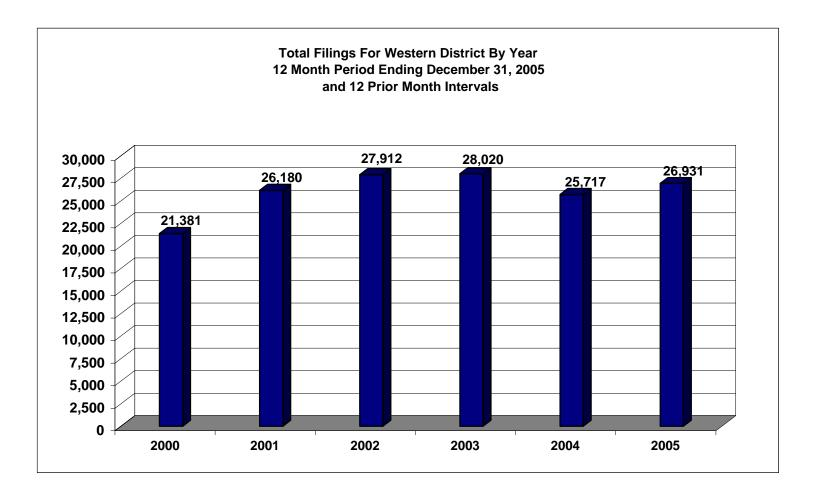
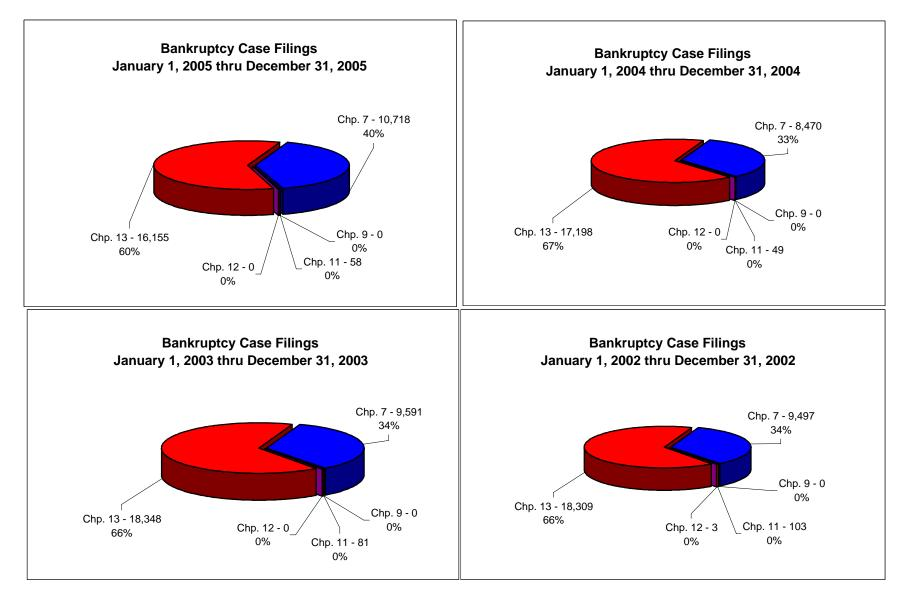
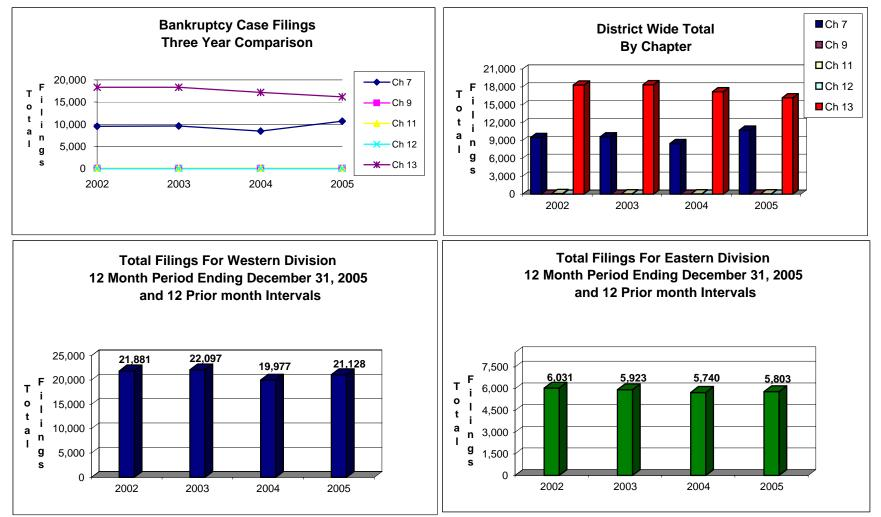
#### UNITED STATES BANKRUPTCY COURT Western District of Tennessee PETITIONS FILED FOR TWELVE MONTH PERIODS **BY DIVISIONS**

	Jan 1, 2	2005 - Dec 3	31, 2005		% of Filings b	y Chap. By Div.	Chapter % of
	Memphis	Jackson	Totals	_	Memphis	Jackson	Total Filings
Chapter 7	7,942	2,776	10,718	Chapter 7	74%	26%	40%
Chapter 9	0	0	0	Chapter 9	0%	_0%	0%
Chapter 11	29	29	58	Chapter 11	50%	50%	0%
Chapter 12	0	0		Chapter 12	0%	0%	0%
Chapter 13 Totals:	<u>13,157</u> 21,128	<u>2,998</u> 5,803	<u>16,155</u> 26,931	Chapter 13	<u>81%</u> 78%	<u>19%</u> 22%	<u> </u>
Totals:				Totals:			
		2004 - Dec 3					Chapter % of
Chanter 7	Memphis	Jackson	Totals	Chanton 7 -	Memphis	Jackson	Total Filings
Chapter 7	6,044	2,426	8,470	Chapter 7	71%	29%	33%
Chapter 9	0	0	0	Chapter 9	0%	0%	0%
Chapter 11	26	23	49	Chapter 11	53%	47%	0%
Chapter 12	0	0	0	Chapter 12	0%	0%	0%
Chapter 13	13,907	3,291	17,198	Chapter 13	81%	19%	67%
Totals:	19,977	5,740	25,717	Totals:	78%	22%	100%
		<u>2003 - Dec 3</u>			% of Filings by		Chapter % of
	Memphis	Jackson	Totals		Memphis	Jackson	Total Filings
Chapter 7	6,903	2,688	9,591	Chapter 7	72%	28%	34%
Chapter 9	0	0	0	Chapter 9	0%	0%	0%
Chapter 11	51	30	81	Chapter 11	63%	37%	0%
Chapter 12	0	0	0	Chapter 12	0%	0%	0%
Chapter 13	15,143	3,205	18,348	Chapter 13	83%	17%	65%
Totals:	22,097	5,923	28,020	Totals:	79%	21%	100%
		002 - Dec 3				y Chap. By Div.	Chapter % of
	Memphis	Jackson	Totals	_	Memphis	Jackson	Total Filings
Chapter 7	6,878	2,619	9,497	Chapter 7	72%	28%	34%
Chapter 9	0	0	0	Chapter 9	0%	0%	0%
Chapter 11	41	62	103	Chapter 11	40%	60%	0%
Chapter 12	2	1	3	Chapter 12	67%	33%	0%
Chapter 13	14,960	3,349	18,309	Chapter 13	82%	18%	66%
Totals:	21,881	6,031	27,912	Totals:	78%	22%	100%
	200	05 Over 20	04				
	Memphis	Jackson	Total %				
Chapter 7	1,898	350	26.54%	Ov	erall Change		
Chapter 9	0	0	0.00%	2	005 to 2004		
Chapter 11	3	6	18.00%	(Bc	oth Divisions)		
	5	0					
Chapter 12	0	0	0.00%				
Chapter 12 Chapter 13		-			4.72%		
	0	0	0.00%	(50	-		
Chapter 13	0 (750) <b>1,151</b>	0 (293) <b>63</b>	0.00% -6.06%		4.72%	r 2004	
Chapter 13	0 (750) <b>1,151</b> <b>2005 O</b> v	0 (293) 63 rer 2004	0.00% -6.06%		4.72%		
Chapter 13	0 (750) <b>1,151</b>	0 (293) <b>63</b>	0.00% -6.06%	Chapter 7	4.72%	r <b>2004</b> Total % 31.40%	
Chapter 13 Totals:	0 (750) <b>1,151</b> <b>2005 Ov</b> Jackson	0 (293) 63 rer 2004 Total %	0.00% -6.06%		<b>4.72%</b> <b>2005 Ove</b> Memphis 1,898 0	Total % 31.40% 0.00%	
Chapter 13 Totals: Chapter 7	0 (750) 1,151 2005 Ov Jackson 350	0 (293) 63 (er 2004 Total % 14.43% 0.00% 26.09%	0.00% -6.06%	- Chapter 7	4.72% 2005 Ove Memphis 1,898	Total % 31.40% 0.00% 11.54%	
Chapter 13 Totals: Chapter 7 Chapter 9 Chapter 11 Chapter 12	0 (750) <b>1,151</b> <b>2005 Ov</b> Jackson 350 0 6 0	0 (293) 63 (er 2004 Total % 14.43% 0.00% 26.09% 0.00%	0.00% -6.06%	Chapter 7 Chapter 9 Chapter 11 Chapter 12	4.72% 2005 Over Memphis 1,898 0 3 0 0	Total % 31.40% 0.00% 11.54% 0.00%	
Chapter 13 Totals: Chapter 7 Chapter 9 Chapter 11	0 (750) 1,151 2005 Ov Jackson 350 0 6	0 (293) 63 (er 2004 Total % 14.43% 0.00% 26.09% 0.00% -8.90%	0.00% -6.06%	Chapter 7 Chapter 9 Chapter 11	<b>4.72% 2005 Over Memphis</b> 1,898 0 3 0 (750)	Total % 31.40% 0.00% 11.54% 0.00% -5.39%	
Chapter 13 Totals: Chapter 7 Chapter 9 Chapter 11 Chapter 12	0 (750) <b>1,151</b> <b>2005 Ov</b> Jackson 350 0 6 0	0 (293) 63 (er 2004 Total % 14.43% 0.00% 26.09% 0.00%	0.00% -6.06%	Chapter 7 Chapter 9 Chapter 11 Chapter 12	4.72% 2005 Over Memphis 1,898 0 3 0 0	Total % 31.40% 0.00% 11.54% 0.00%	

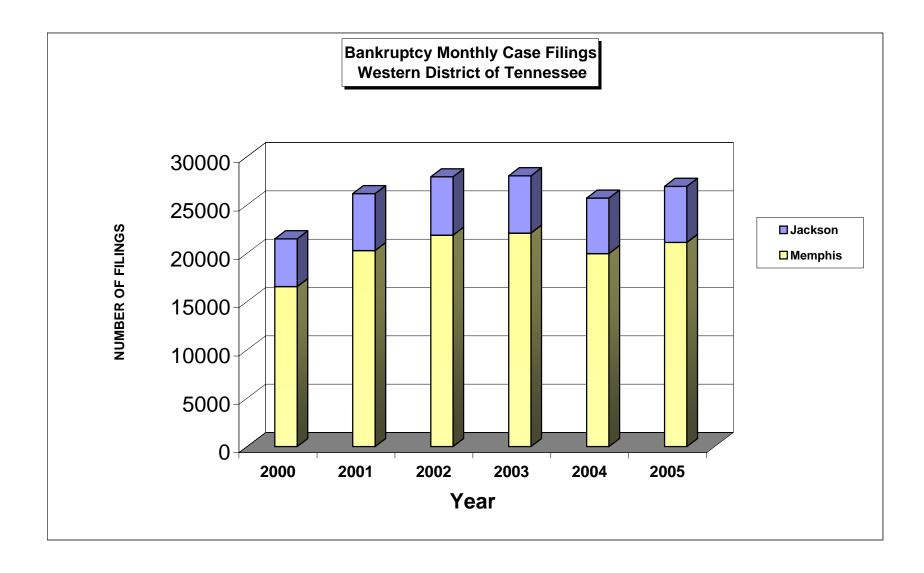
Calculation of percentages are rounded to two places. .745 would be shown as .75 or 75%, and .744 would be displayed as .74 or 74%.







NOTE: Data For Each Year was Calculated Beginning December 31 of that Year And Extending Backwards Twelve Months through October 01



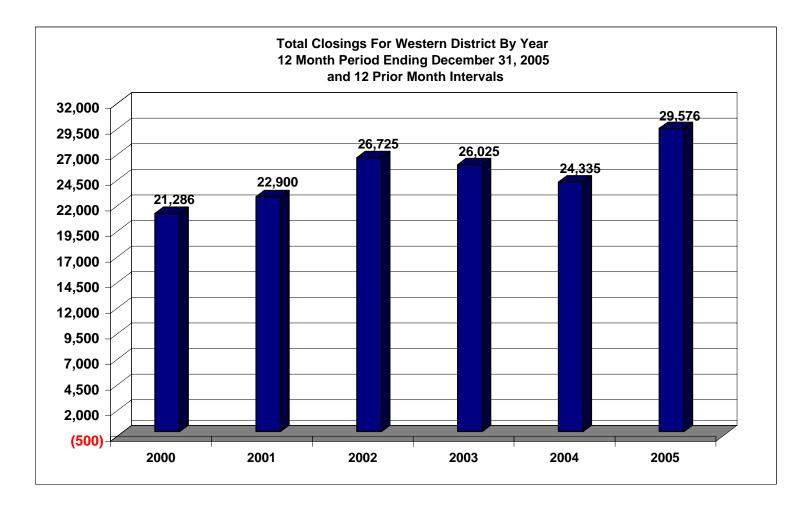
#### UNITED STATES BANKRUPTCY COURT Western District of Tennessee PETITIONS CLOSED FOR TWELVE MONTH PERIODS BY DIVISIONS

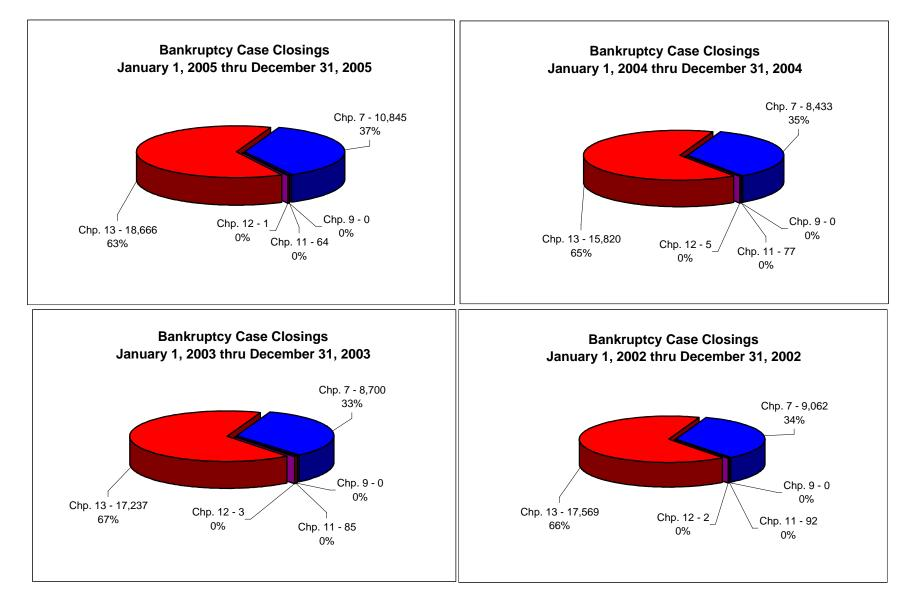
		005 - Dec 3		
	Memphis		Totals	
Chapter 7	8,080	2,765	10,845	Chapter 7
Chapter 9	0	0	0	Chapter 9
Chapter 11	34	30	64	Chapter 11
Chapter 12	0	1	10,000	Chapter 12
Chapter 13	<u>15,781</u> 23,895	2,885	<u>18,666</u> 29,576	Chapter 13
Totals:		5,681		Totals:
	<u>Jan 1, 2</u>	004 - Dec 3		
Chapter 7	Memphis 5,129	Jackson 3,304	<b>Totals</b> 8,433	Chantar 7
Chapter 7	0	3,304 0		Chapter 7 Chapter 9
Chapter 9	29	48	0 77	Chapter 11
Chapter 11	_			
Chapter 12	0	5	5	Chapter 12
Chapter 13	12,705	3,115	15,820	Chapter 13
Totals:	17,863	6,472	24,335	Totals:
		003 - Dec 3		
<u>Okantan</u> 7 -	Memphis	Jackson	Totals	Oh an tan 7 -
Chapter 7	6,562	2,138	8,700	Chapter 7
Chapter 9	0	0	0	Chapter 9
Chapter 11	35	50	85	Chapter 11
Chapter 12	1	2	3	Chapter 12
Chapter 13	14,034	3,203	17,237	Chapter 13
Totals:	20,632	5,393	26,025	Totals:
		002 - Dec 3		
<u> </u>	Memphis	Jackson	Totals	
Chapter 7	6,434	2,628	9,062	Chapter 7
Chapter 9	0	0	0	Chapter 9
Chapter 11	45	47	92	Chapter 11
Chapter 12	1	1	2	Chapter 12
Chapter 13	14,325	3,244	17,569	Chapter 13
Totals:	20,805	5,920	26,725	Totals:
		5 Over 20		
<u></u>	Memphis	Jackson	Total %	
Chapter 7	2,951	(539)	28.60%	Over
Chapter 9	0	0	0.00%	20
Chapter 11	5	(18)	-16.88%	(Bot
Chapter 12	0	(4)	-80.00%	
Chapter 13	3,076	(230)	17.99%	
Totals:	6,032	(791)	21.54%	
	2005 Ove	er 2004		
-	Jackson	Total %		
Chapter 7	(539)	-16.31%		Chapter 7
Chapter 9	0	0.00%		Chapter 9
Chapter 11	(18)	-37.50%		Chapter 11
Chapter 12	(4)	-80.00%		Chapter 12
Chapter 13	(230)	-7.38%		Chapter 13
Totals:	(791)	-12.22%		Totals:
Chapter 11 Chapter 12 Chapter 13 Totals:	(18) (4) (230)	-37.50% -80.00% -7.38% <b>-12.22%</b>	unded to tw	Chapter 11 Chapter 12 Chapter 13 Totals:

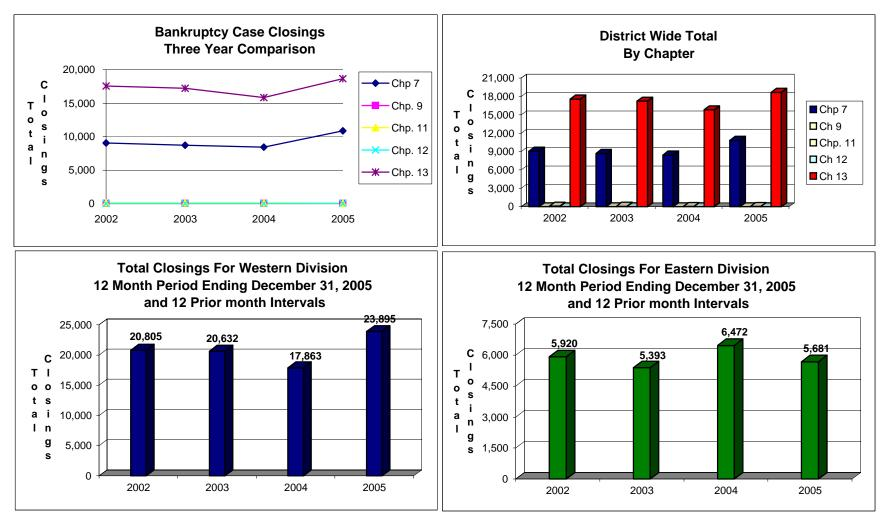
	% of Closings by Chap. By Div. Chapter % of		
	Memphis	Jackson	Total Closings
Chapter 7	75%	25%	37%
Chapter 9	0%	0%	0%
Chapter 11	53%	47%	0%
Chapter 12	0%	100%	0%
Chapter 13	85%	15%	63%
Totals:	81%	19%	100%
	-	by Chap. By Di	
	Memphis	Jackson	Total Closings
Chapter 7	61%	39%	35%
Chapter 9	0%	0%	0%
Chapter 11	38%	62%	0%
Chapter 12	0%	100%	0%
Chapter 13	80%	20%	65%
Totals:	73%	27%	100%
	% of Closings	by Chap. By Div	
	Memphis	Jackson	Total Closings
Chapter 7	75%	25%	33%
Chapter 9	0%	0%	0%
Chapter 11	41%	59%	0%
Chapter 12	33%	67%	0%
Chapter 13	81%	19%	66%
Totals:	79%	21%	100%
	% of Closings	v. Chapter % of	
	Memphis	Jackson	Total Closings
Chapter 7	71%	29%	34%
Chapter 9	0%	0%	0%
Chapter 11	49%	51%	0%
Chapter 12	50%	50%	0%
Chapter 13	82%	18%	66%
Totals:	78%	22%	100%
	erall Change		

Overall Change 2005 to 2004 (Both Divisions) 21.54%					
	2005 Over	2004			
-	Memphis	Total %			
hapter 7	2,951	57.52%			
hapter 9	0	0.00%			
hapter 11	5	16.67%			
hapter 12	0	0.00%			
hapter 13	3,076	24.21%			
otals:	6,032	33.77%			

Calculation of percentages are rounded to two places. .745 would be shown as .75 or 75%, and .744 would be displayed as .74 or 74%.







NOTE: Data For Each Year was Calculated Beginning December 31 of that Year And Extending Backwards Twelve Months through January 01

